

CONTENTS





About Us

print the presentation and make it into a film a wider field

Low-voltage inverter

print the presentation and make it into a film a wider field

Medium-voltage inverter

print the presentation and make it into a film a wider field

Solutions and applications

print the presentation and make it into a film a wider field

Service

print the presentation and make it into a film a wider field



Hitek Electric Co., Ltd





1994

The first Hitek inverter was R&D and manufactured in China. Hitek frequency inverte won the invention award in same year.

Hitek Electric was founded.

2013

Hitek Electric combine Hitek inverter, Hitek servo and B&B power units to form a joint venture,
New Hitek Electric Group

About Us



Hitek Electric Co., Ltd., referred to as Hitek Electric, was founded in 1994. It is located in Wenling. The company focuses on inverter manufacturing, and its market share has always been in the fore front of the industry. It is one of the few professional inverter manufacturers in Taiwan that integrates R & D, production and sales.

The company has 270 patented technologies and 21 software copyrights; the total construction area of its own workshop is 35,000 square meters. Three major R & D centers have been established in Germany. The sales network and aftersales service agencies have been distributed in major provinces, cities and autonomous regions in the country, and are exported to Europe, America, Southeast Asia, the Middle East and other countries. After nearly 20 years of leaping development, it has been rated as the "Top Ten Domestic Low-Voltage Frequency Converter Brands for many consecutive years.

Hitek Electric always adheres to the service concept of quality first, customer first, relying on the advantages of technology research and development and marketing channels, actively broadening the product line, continuously improving the core competitiveness of products in the market, and providing power, new energy, machinery manufacturing and other industries. High-quality electrical products and personalized solutions.

Drive whatever you want to create a better future! Hitek Electric Co., Ltd

Professional inverter manufacturing 20Years

Electrical transmission research 26Years

Gross floor area 35000m²

Domestic center





Wenling production Center

Covers an area of 35,000 square meters and integrated plant with completely own property rights, Including production, research and development, technology, finance, administration, personnel, procurement, warehousing and others.



New Taipei Business center

Domestic center



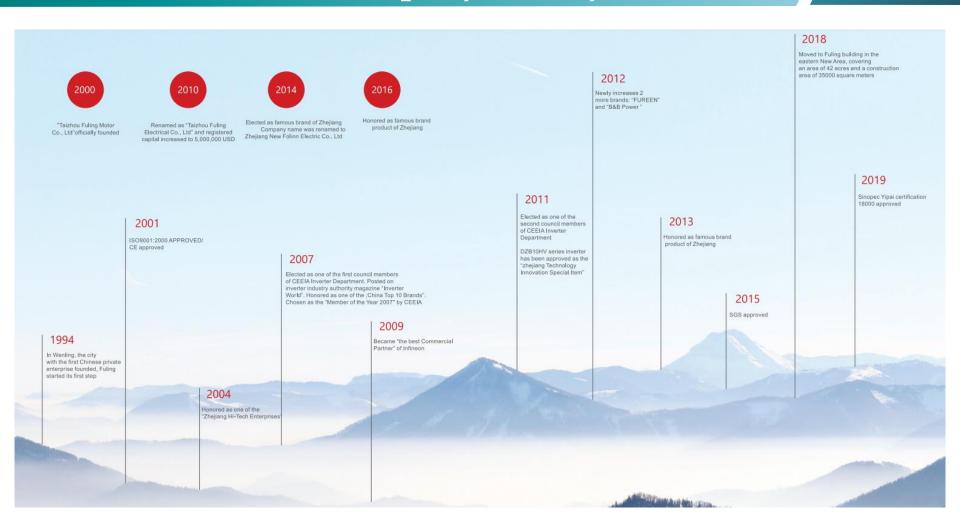




New Taipei Business center for global business

Company history





Company history

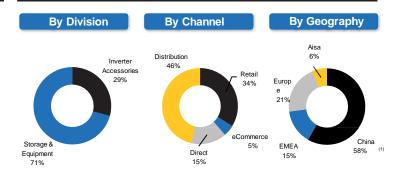


Business description

- A leading global provider of high performance for industrial, professional drive products for automatic industrial and consumer users
 - -for mechanics and for the construction trades
 - accessories for industrial customers used in assembly, maintenance and R&D environments
- Headquartered in Zhejiang, China, with ~500 employees
- Large and diverse end-markets including automotive, aerospace, mining, energy, rail and general industry
- manufacturing facilities in the Zhejiang, China, with best cost and efficient supply chain profiles
- Highly recognized and proprietary industrial and professional brands, sold direct and through distribution

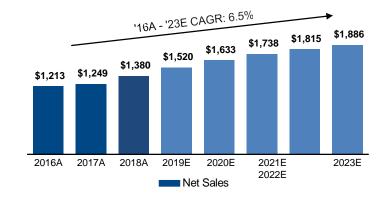


2018A Net sales breakdown



Summary financials

(\$ in millions)



Global service sysytem





we has an extensive and efficient supply chain to serve global and regional customers

Our Core Values

CUSTOMERS COME FIRST



Our first priority is exceeding customer expectations for quality, delivery, value, and innovation.

INTEGRITY IN ALL WE DO



Building strong relationships with co-workers, customers, and communities.

CONTINUOUS IMPROVEMENT



Implement and sustain safe, lean processes to drive out waste and improve productivity.

INNOVATION FOR GROWTH




Creative ideas implemented with speed keep us ahead.

BEST TALENT - ONE TEAM



High performing, entrepreneurial associates who know how to win as a team – the Hitek team.

R&D core team



Global R&D team



Refined R&D

Our certificate









TO AND ADDRESS OF THE PARTY OF





- D

- MAR (B)



.... STREET, SHICH



SHEET VALUE











P

-west



RESERVANCE.



















Production workshop







Intelligent production workshop



Service team







24/7 technical service team give the technical support immediately

Shipment system





Sufficient safety stocks to form a comprehensive three-dimensional transportation network of land, sea and airplane.

Global exhibition







High Technology Your Best Choice

Domestic exhibition








High Technology Your Best Choice

Servo exhibition





High Technology Your Best Choice



Products and production capacity



Main products:

- 380V low voltage universal inverter
- 3KV Medium Voltage Inverter
- 6KV high voltage inverter
- 10KV high voltage inverter

Company production capacity:

1. Monthly output:

more than 12,000 low-voltage inverters 220V/380V/690V: (0.75KW-1000KW)

2. Annual output:

more than 300 high-voltage inverters (3KV/6KV/10KV: 280KW-16000KW)









Low-Voltage frequency inverter family



F300 series



F200 series



F100 series



Rated power:

0.75Kw to 1000Kw

Rated power: 5.5Kw to 132Kw

Rated power: 0.75Kw to 37Kw



F300 series



Input Voltage: 220V/380V/660V/1120V

Rated power: 0.75Kw to 1000Kw

100	-	
	_	

Models	Rated power (kW)	Rated input current (A)	Rated output current (A)	Adaptive motor (KW)
Input 1PH 220V±15% 47Hz~63Hz				
F300-0R4G-2	0. 55	5. 4	4.0	0. 55
F300-0R7G-2	0.75	8. 2	5. 0	0.75
F300-1R5G-2	1.5	14.0	7.0	1.5
F300-2R2G-2	2. 2	23	10.0	2. 2

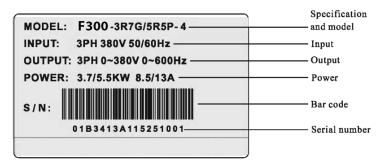
Models	Rated power (kW)	Rated input current (A)	Rated output current (A)	Adaptive motor (KW)	
	Input 3PH 220V±15% 47Hz~63Hz				
F300-0R5G-2	0. 55	3.8	3. 2	0. 55	
F300-0R7G-2	0. 75	4.9	4.1	0.75	
F300-1R5G-2	1.5	8. 4	7.0	1.5	
F300-2R2G-2	2. 2	11.5	10.0	2. 2	
F300-3R7G-2	3.7	18	15	3.7	
F300-5R5G-2	5. 5	24	23	5. 5	
F300-7R5G-2	7. 5	37	31	7. 5	
F300-011G-2	11	52	45	11	
F300-015G-2	15	68	58	15	
F300-018G-2	18	84	71	18	
F300-022G-2	22	94	85	22	
F300-030G-2	30	120	115	30	
F300-037G-2	37	160	145	37	
F300-045G-2	45	198	180	45	
F300-055G-2	55	237	215	55	
F300-075G-2	75	317	283	75	

Driving The Future

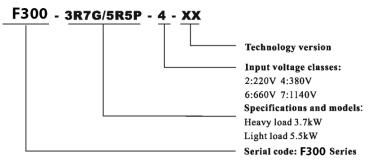
J	VID				
	Models	Rated power (kW)	Rated input current (A)	Rated output current (A)	Adaptive motor (KW)
	Input 3PH 380V±15% 47Hz~63Hz				
Г	F300-0R7G/1R5P-4	0.75/1.5	3.4/5.0	2. 5/3. 7	0.75/1.5
	F300-1R5G/2R2P-4	1. 5/2. 2	5.0/5.8	3. 7/5. 0	1. 5/2. 2
	F300-2R2G/3R7P-4	2. 2/3. 7	5.8/10.5	5. 0/8. 5	2. 2/3. 7
	F300-3R7G/5R5P-4	3. 7/5. 5	10. 5/14. 6	8.5/13	3.7/5.5
	F300-5R5G/7R5P-4	5.5/7.5	14. 6/20. 5	13/18	5.5/7.5
	F300-7R5G/011P-4	7.5/11	20.5/26	18/24	7. 5/11
	F300-011G/015P-4	11/15	26/35	24/30	11/15
	F300-015G/018P-4	15/18.5	35/38.5	30/37	15/18.5
	F300-018G/022P-4	18.5/22	38. 5/46. 5	37/46	18.5/22
Г	F300-022G/030P-4	22/30	46.5/62	46/58	22/30
	F300-030G/037P-4	30/37	62/76	58/75	30/37
	F300-037G/045P-4	37/45	76/92	75/90	37/45
	F300-045G/055P-4	45/55	92/113	90/110	45/55
	F300-055G/075P-4	55/75	113/157	110/150	55/75
	F300-075G/093P-4	75/93	157/180	150/170	75/93
	F300-093G/110P-4	93/110	180/214	170/210	93/110
	F300-110G/132P-4	110/132	214/256	210/250	110/132
Г	F300-132G/160P-4	132/160	256/307	250/300	132/160
Г	F300-160G/200P-4	160/200	307/385	300/380	160/200
	F300-200G/220P-4	200/220	385/430	380/430	200/220
	F300-220G/250P-4	220/250	430/468	430/465	220/250
	F300-250G/280P-4	250/280	468/525	465/520	250/280
	F300-280G/315P-4	280/315	525/590	520/585	280/315
Г	F300-315G/350P-4	315/350	590/665	585/650	315/350
Г	F300-350G/400P-4	350/400	665/785	650/754	350/400
	F300-400G/500P-4	400/500	785/965	754/930	400/500
	F300-500G/630P-4	500/630	965/1210	930/1180	500/630
	F300-630G/710P-4	630/710	1210/1465	1180/1430	630/710



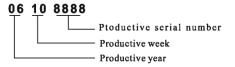
• AC drive nameplate:



Specifications and models:



• Production code:









F300 Series High Performance Vector AC vector

F300 is the latest generation of high performance vector control inverter developed by Hitek.

Multiple control modes and new speed sensor less vector control (SVC) algorithm can achieve stability at slow speed. Stronger load capacity at low frequency support SVC torque control and multiple.

PG cards it can realize close loop control of asynchronous motor.

Stronger functions · functional of motor control has clearly raised. Applications:

- CNC machine tools
- packaging machinery
- wire drawing machines
- elevator door machines

•fan and pump

- dehydration machine
- •centrifuge machine
- •injection molding machine
- paper making machinery
- lifting machinery

hoist









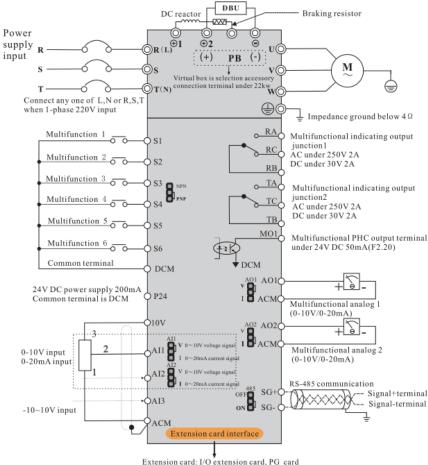
- CNC, packaging machinery, wire drawing machine, elevator door-motor
- All kinds of fans and pumping load

- Water extractor, centrifuge, injection molding machine
- Paper manufacturing machinery, lifting machinery, hoist

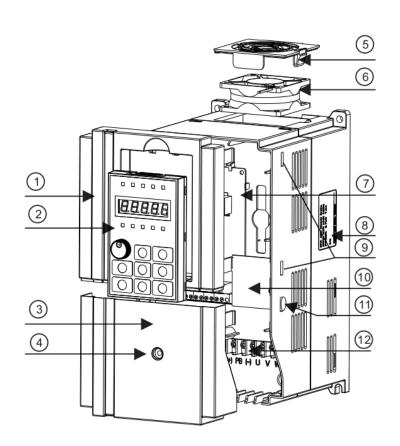


Basic wiring diagram

- Main circuit terminal
- O Cotrol circuit terminal







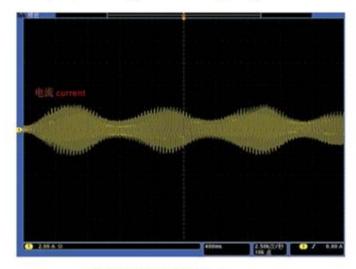
No.	Name	Description
1	Pre-cover	Used for install display keyboard and protect components
2	Keyboard	Used for amend and check inverter parameters, operation and other functions
3	Tail-hood	
4	Retaining screw of tail-hood	Used to fix tail-hood, and loosen this screw first while disassembly
5	Snap joint of fan	Used to fix fan, convenient to disassembly
6	Cooling fan	Internal heat dissipation of inverter
7	Control board	CPU board of inverter
8	Nameplate	
9	Snapjoint of pre-cover	Used to fix pre-cover, total four on both left and right
10	Expansion board	Built-in multifunctional expansion board
11)	Snap joint of tail-hood	Used to fix tail-hood, one on both left and right
12	Main loop terminal	



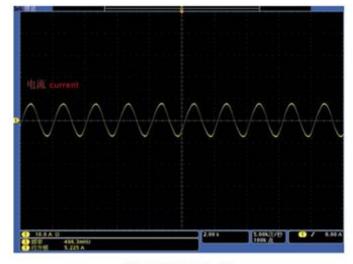


Outstanding performance

- 1) Large torque output when low frequency;
- 2) Fast dynamic response;
- 3) Super strong overload capacity



0.5Hz full-load output



50Hz sudden load



Accurate motor parameter self learning

F300 series inverter can accurately provide dynamic or static self-learning of motor parameters, simple debugging, easy operating, higher control accuracy and response speed.

Dynamic self-learning	Static self-learning
It need release the load, suitable for situation that requiring high control precision	Applicable to the motor and load cannot release





Support multiple control mode

Speed sensorless vector control (SVC), sensor vector control (VC), V/F control







Flexible and practical analog input/output

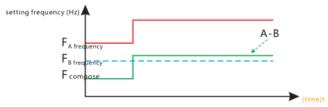
Each analog input (AI1 ~ AI3) can set 4 point curves.



Frequency source binding & compose

Run command source are free to bind any frequency source. 10 kinds of main-auxiliary frequency source, flexible to adjust and compose.

For example: A+B、A-B、AB switch, etc



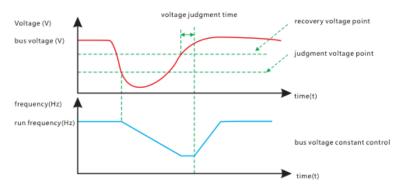


None-stop when instantaneous power off



High-speed pulse input and output functions

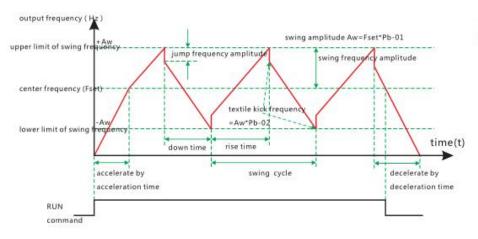
High speed pulse signal specification: voltage range $9V\sim26V$, frequency range $0\sim100$ KHZ. Can setting 2 pint curves, high control precision. HDI/HDO high speed pulse input/output terminal can be used for DI/DO.







Swing frequency control function







Multiple motor switch

Two groups of motor parameters, and control two motors by one inverter.





FS50L Series VFD





FS50L Series Synchronous Servo Drive

FS50Lseries high functional synchronous servo drive is specially for speed and torque control of three phase AC permanent magnet synchronous motor, it can open loop vector control without encoder

APPLICATION



CNC workshop, textile machinery, chemical plant







Lower cost performance:

all the extra terminals on the client side cannot be used enough, but you have to pay for it.

Insufficient compatibility:

the inverter purchased by the customer can only be applied to synchronous or asynchronous motors;

The parameters are cumbersome:

the manual parameters are cumbersome and even up to thousands of parameters. Customers need to find them one by one when using the parameters themselves. Very skilled senior engineers and R&D engineers can't apply them well on the customer site;

Solve industry problems

F100 series VFD




Mass production has been achieved from 0.75KW-37KW, and by the end of November 2019, more than 30,000 units have been applied to customer sites.

It is expected that the 45KW-132KW mid-power inverter will be launched and mass production will be realized at the end of March next year.









Driving The Future

WUKONG



Product appearance introduction



Easy detachable fan design

easy to replace, easy to clean, long life



European terminal

no need special tools, easy connection, save time

parameter copy, fault diagnosis,

operation optimization, cloud connection



Multi-function



One machine has multiple purposes:

This product has various control methods such as V/F control, speed sensor less vector control, etc. It is suitable for asynchronous motors, permanent magnet synchronous motors and single-phase motors.



sufficient

The F100 series inverter panel deeply combines the functional needs of various industries.

Different panels have different functional terminals to meet some specific industry applications. Therefore, customers choose multi-function panels with different configurations according to their own needs. Users do not need to pay for redundant function terminals. At the same time, the main circuit terminals, modules, capacitors and other main circuit components are adequately used and refined to ensure product quality

and reliability.









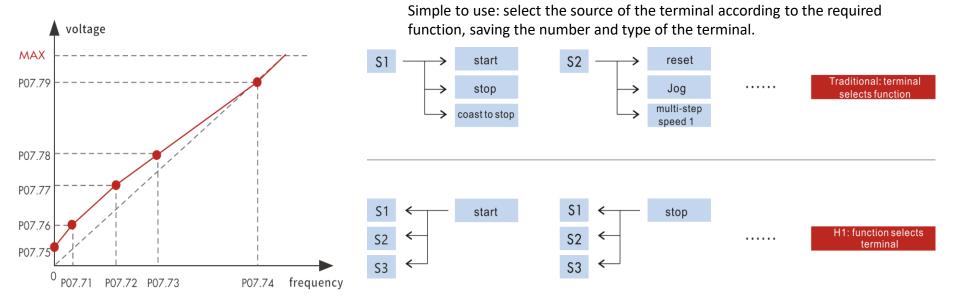
Such as: European terminal



easy to use

F100 series inverters have super self-adaptive ability, and have a variety of industry application macro parameters. Built-in powerful and flexible terminal setting function and built-in PLC function can meet most industry applications.

The special algorithm using adaptive vector control technology ensures the convenience of VF.

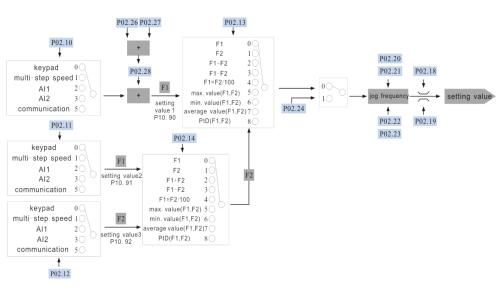




easy to use

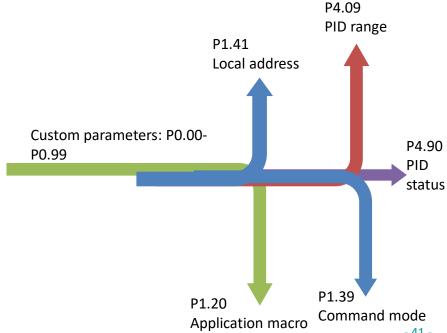
Flexible function:

The setting value and command combination are flexible, and it can be easily matched with different applications.



Quick parameter setting function:

Custom parameters P0.00-P0.99 total 100 parameters. Customers can set corresponding parameters according to their common parameters and habits to realize the custom function of parameters.





easy to use



Custom M key function and indicator function



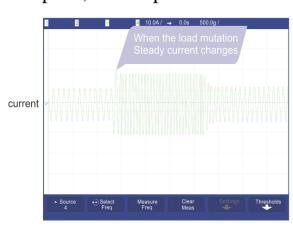
performance characteristics

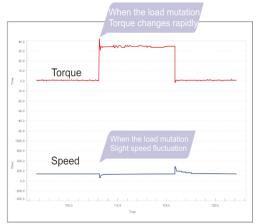
F100 series inverter can adapt to 80% of most standard motors on the market in adaptive vector control algorithm.

Fast current control:

High dynamic response speed (15ms), fast starting speed, small speed fluctuation

The waveform of current, torque and speed when add load suddenly and unload with 2Hz 100% rated load





High carrier frequency:

Maximum 16KHz, motor work is quieter





Wide range vector control:

The frequency range of the non-inductive vector control is up to 1000Hz, which can ensure the high-performance operation of the motor.



structure and function characteristics

Picture 1

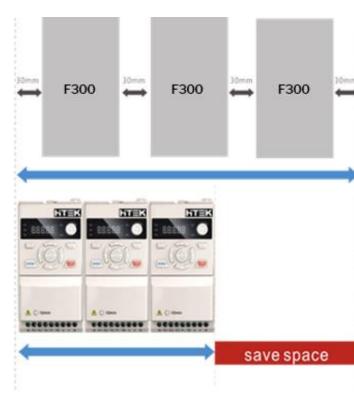
Compared with traditional inverters, the F100 series is smaller in size, saving up to 30% of the installation space and effectively improving the efficiency of space.

Picture 2

Support seamless installation side by side, provide high configuration

flexibility and improve installation efficiency.





Picture 1 Picture 2

Compact size and easy installation



structure and function characteristics



Independent air duct:
There is no forced wind to flow through the components, which improves environmental adaptability.

Three-in-one keyboard





Fast and tight protection: Short circuit fault, input/output phase loss, overload, leakage, etc., comprehensively protect the inverter and motor



High stability design

One-piece design:

Reduce the number of boards and jumpers, eliminate potential failure points to the greatest extent, and maximize electrical and EMC performance.





Application case



F100 standard function card



Industry customization, high cost performance



Application case





Application case

F0101 function card




Terminal function	Terminal name	Terminal description	
10V power supply	+10V	Provide +10V power supply to the outside	
Analog input	Al1 (1 way)	0~10V or 0~20mA Select by SW1 jumper	
Digital and analog ground terminal	СОМ		
Digital input terminal	S1~S4 (4 way)		
Reserved	N.C.		
Relay output	RA,RB	Normally open	
485 communication port	RJ45	External keyboard or connect to host computer	

F0101 is currently the general default standard card for H1 inverters, and has achieved outstanding performance in the general inverter industry.



Application case

F0100 function card



Terminal function	Terminal name	Terminal description
485 communication port	SG+,SG-	connect to host computer
10V power supply	+10V	Provide +10V power supply to the outside
Analog input	All (one)	0~10V or 0~20mA Select by SW1 jumper
Digital and analog ground terminal	СОМ	
Digital input terminal	S1~S2 (two)	
Relay output	RA,RB,RC	One normally open, one normally closed

F0100 is currently successfully applied to the H130 screw pump air compressor special machine



Application case



Terminal function	Terminal name	Terminal description
10V power supply	+10V	Provide +10V power supply to the outside
12V power supply	+EV	Provide +12V power supply to the outside
Analog input	Al1 (1 way)	0~10V or 0~20mA Select by SW1 jumper
Analog output	AO1 (1 way)	0~10V or 0~20mA Select by SW2 jumper
Digital and analog ground terminal	СОМ	
Digital input terminal	S1~S8 (8 way)	
Digital input terminal & 485 communication terminal	S9~S10 (2 way)	S9, S10 are shared with communication terminals
Relay output Y1	RA1,RB1,RC1	One normally open, one normally closed
Relay output Y2	RA2,RB2	One normally open
Relay output Y3	RA3,RB3	normally open solid state relay

20 is currently successfully applied to the dedicated online cutting machine



Application case

F0110 function card



Terminal function	Terminal name	Terminal description	
10V power supply	+10V	Provide +10V power supply to the outside	
Analog input	Al1 (1 way)	0~10V or 0~20mA Select by SW1 jumper	
Analog output	AO1 (1 way)	0~10V or 0~20mA Select by SW1 jumper	
Analog output	AO2 (1 way)	0~10V or 0~20mA Select by SW1 jumper	
Digital and analog ground terminal	СОМ		
Digital input terminal	S1~S5 (5 way)		
Relay output Y1	RA1,RB1,RC1	One normally open, one normally closed	
Relay output Y2	RA2,RB2	One normally open	
485 communication terminal	SG+,SG-	There are a total of 485 slave stations, and two master	
485 communication network port	RJ45	stations cannot be connected at the same time	

F0110 is currently successfully applied to industrial washing machines



Application case

F0200 function card





Terminal Function	Terminal Name	Terminal Description	
Digital input terminal	S1~S9 (9 way)		
High-speed pulse input terminal	S10 (1 way)		
Digital and analog ground terminal	СОМ		
External power input terminal	ОР		
10V power supply	+10V	Provide +10V power supply to the outside	
12V power supply	+EV	Provide +12V power supply to the outside	
Analog input 1	Al1 (1 way)	0~10V or 0~20mA	
Analog input 2	Al2 (1 way)	Select by dial switch, dial down for voltage signal, dial up for current signal	
Analog current output 1	AO1_I (1 way)	0~20mA	
Analog voltage output 1	AO1_V (1 way)	0~10V	
Analog current output 2	AO2_I (1 way)	0~20mA	
Analog voltage output 2	AO2_V (1 way)	0~10V	
Relay output Y1	RA1,RB1	One normally open	
Relay output Y2	RA2,RB2	One normally open	
Relay output Y3	RA3,RB3,RC3	One normally open 、 one normally closed	
STO1	STI1		
STO2	STI2	Safety emergency stop function	
12V power supply	+EV	6 . 1 . 1	

F0200 is used in Europe with higher safety level



Application case

F0300 function card




There are no input and output terminals, and it can run after power-on. The panel has only one-key start button.

F0300 panel was successfully applied to the special plane of the photovoltaic water pump industry.



F0310 function card



Application case

Terminal function	Terminal name	Terminal description
485 communication terminal	SG+,SG-	connect to host computer
Digital and analog ground terminal	COM	
Digital input terminal	S1~S4 (4 way)	
10V power supply	+10V	Provide +10V power supply to the outside
12V power supply	+EV	Provide +12V power supply to the outside
Analog input 1	All (1 way)	0~10V or 0~20mA
Analog input 2	AI2 (1 way)	Select by dial switch, dial down for voltage signal, dial up for current signal
Analog output 1	AO1 (1 way)	0~10V or 0~20mA
Analog output 2	AO2(1 way	Use the AO1 and AO2 dial switches to select left, dial 5 and 7 for current signal, dial 6 and 8 for voltage signal
Relay output 1	RA1,RB1,RC1	One normally open, one normally closed



Application case

F0320 function card



Terminal function	Terminal name	Terminal description
485 communication terminal	SG+,SG-	connect to host computer
Digital and analog ground terminal	СОМ	
Digital input terminal	S1~S5 (5 way)	
10V power supply	+10V	Provide +10V power supply to the outside
Analog input	Al1 (4 way)	0~10V or 0~20mA It is selected by the Al1 and Al2 dial switches, the left is the current signal, the right is the voltage signal
Analog output	AO1 (4 way)	0~10V or 0~20mA
Analog output	AO2 (4 way)	Use the AO1 and AO2 dial switches to select left, dial 5 and 7 for current signal, dial 6 and 8 for voltage signal
Relay output Y1	RA1,RB1,RC1	One normally open, one normally closed



F105 LCD function card





 widely used in textile machine, packing machine, carving machine, printing machine, solar water pump, food machinery, woodworking machinery, water pump fan and ceramic machinery, providing better solution





Medium voltage VFD





product series:

3KV series:

400-8000KVA, adapted motor 315-6400KW

6KV/6.6KV series:

400-16000KVA, adapted motor 315-13000KW

10KV series:

400-20000KVA, adapted motor 315-16000KW



Products and production capacity

Hitek has independent intellectual property rights of series vector low-voltage inverter, series intelligent high-voltage frequency conversion speed regulating device, and has obtained a number of invention patents and utility model patents. Hitek series high and low voltage frequency conversion products are widely used in electric power, metallurgy, petrochemical, coal, municipal, cement, paper, pharmaceutical and other fields, effectively improving the energy efficiency, process control and automation level of industrial enterprises.

The dual DSP+FPGA collaborative control method independently developed by the company adopts the original asymmetrical PWM technology. The harmonic content on the grid side and the motor side is very low, and the total harmonic distortion rate is only 0.8~2%, which is much lower than the same industry. The total harmonic distortion rate is 1.5%~3%. The original local neutral point offset technology can maximize the use of normal units and improve the output capacity in case of failure. The product has passed the national scientific and technological achievements appraisal jointly composed of the Chinese Academy of Sciences, the Design Institute of the Second Research Institute of Nuclear Industry, the Electrical Technology Research Institute, and the Metallurgical Automation Research Institute, and has obtained the "National High-tech Product" certification.

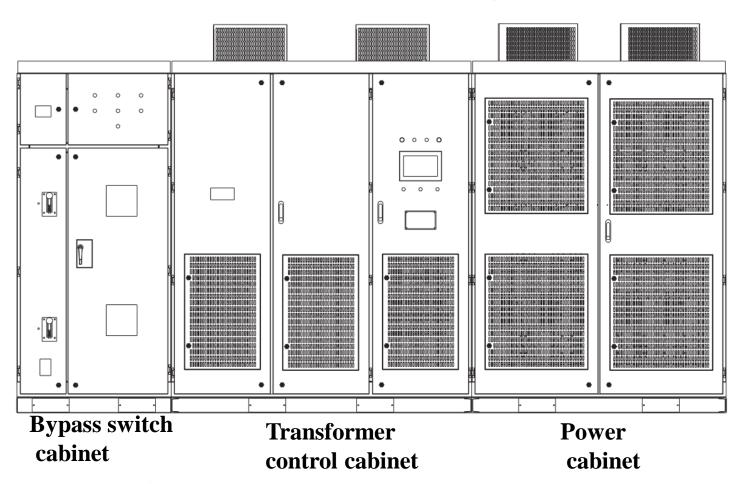


Front view of high voltage inverter





System structure diagram





Smart operation interface diagram





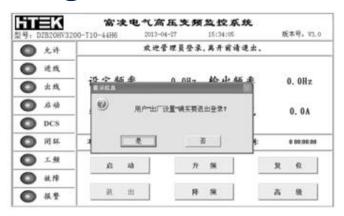
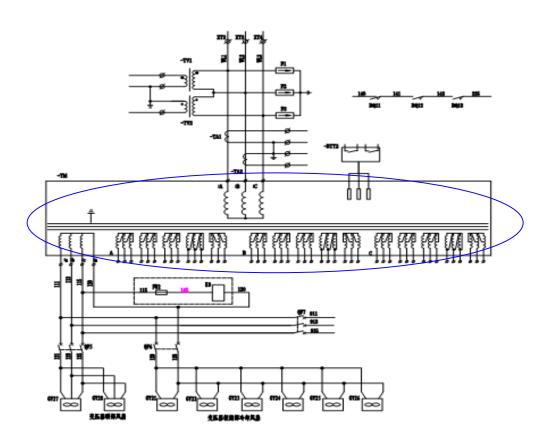


图4-5





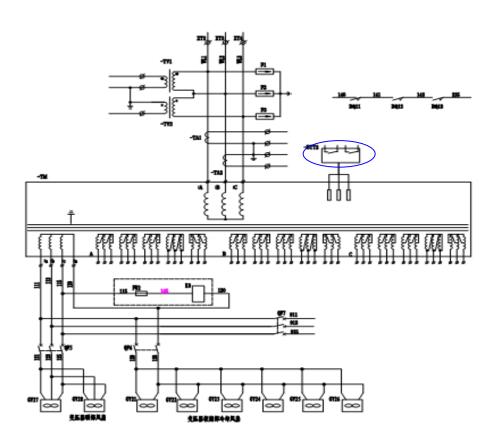






Temperature Controller

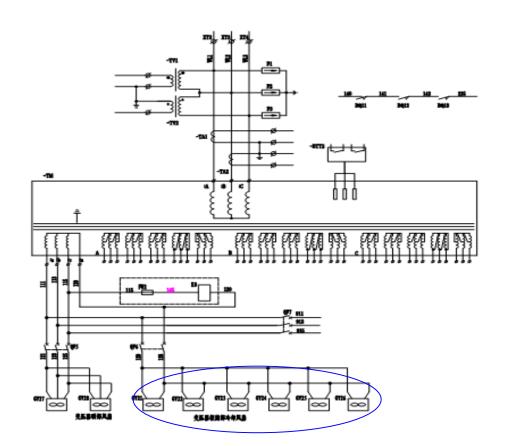






Cabinet bottom fan

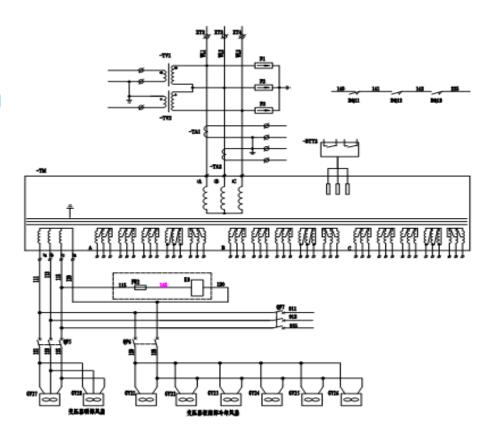






Cabinet roof cooling fan

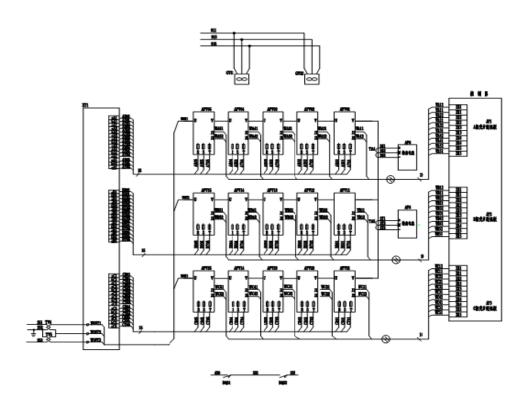






Structure (Power cabinet)



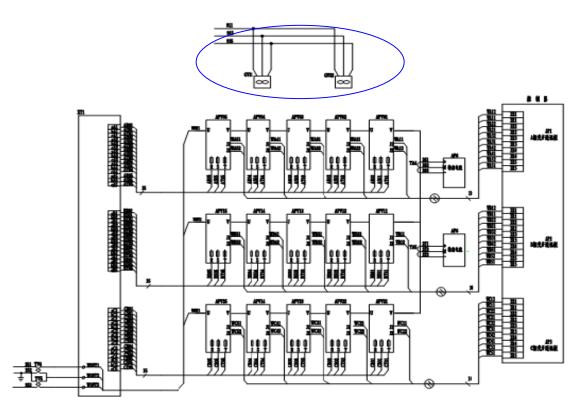




Structure (Power cabinet)

Cooling fan



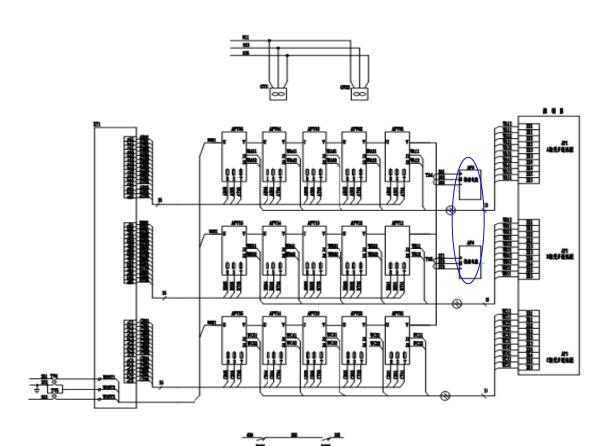




Structure (Power cabinet)

Current hall







Structure (Power cabinet)

Power module



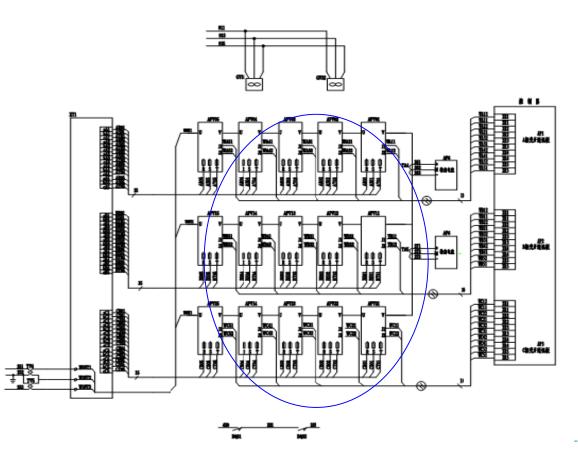




High-voltage inverter structure (Power cabinet)

Power module







Structure (Control Board)



1. Main control board: Receive and process control commands from industrial computer and PLC through serial port or interface board, and send out its own status information at the same time.

The main control board simultaneously generates the trigger pulses of the power units of each phase at all levels, collects and processes the fault information fed back by all power units, informs the man-machine interface to record faults, and informs the PLC to implement system alarms and protections.



Power factor improvement to use Hitek MV inverter:

The rated input power factor of the high-voltage inverter is greater than 0.95, which is much higher than the power factor of the low-voltage inverter. advantage:

- 1) No need for power factor compensation capacitors;
- 2) Reduce reactive power input,
- 3) Reduce power supply capacity.



High-quality input characteristics--input current harmonic content is less than 1% to use Hitek medium-voltage inverter

The secondary coil of the isolation transformer on the input side of the high-voltage frequency converter is phase-shifted to provide power for the power unit. From a structural point of view, due to the high-power rectifier element used on the input side, it can not only eliminate high-order harmonics and improve the power factor, but also not Affected by power grid fluctuations, it has excellent dynamic performance. The simple working principle of synchronous rectification can be briefly described as follows: the rectifier circuit draws sine wave AC from the grid, and after rectification, it outputs a DC voltage and maintains the required voltage value. The input side has a filter capacitor and a reactor to filter out most of the The harmonic current caused by a single power unit greatly suppresses the generation of grid-side harmonics (especially low-order harmonics). Synchronous rectification circuit and filter circuit ensure that only sine wave voltage or current is drawn from the grid or fed back to the grid, and will not produce 5, 7, 11, 13 harmonics generated by diode rectification, and grid harmonic voltages caused by inverters And the harmonic current content meets the most stringent requirements for the harmonic content of IEEE Std 519-1992 and GB/T 14549-93 "Power Quality Public Grid Harmonics", no need to install input filters and protect peripheral equipment from harmonic interference. Even the harsh grid environment is no exception.



Perfect output characteristics---

The harmonic content of the output voltage is less than 2% to use Hitek Medium-voltage inverter

The output side adopts series connection of power units, vector control sine wave pulse width modulation (SPWM) overlapping wave output, using dual DSP + FPGA cooperative control mode to ensure the requirements of high-speed real-time operation and monitoring of the system, and adopts original asymmetrical PWM technology to make the power grid The harmonic content on the side and the motor side is very low. The 10kV series has 9 units per phase, which greatly reduces the output harmonic content. The output waveform is almost perfect sine wave. Compared with other low-voltage large-capacity inverters, it has the following advantages:

- 1) No output filter device is required
- 2) It can drive ordinary high-voltage motors without increasing the temperature rise of the motor and reducing the motor capacity
- 3) There is no limit on the length of the motor cable
- 4) Protect the motor insulation from dv/dt stress damage
- 5) The service life of the equipment will not be reduced due to the harmonic torque.



Significantly improved reliability to use Hitek high voltage inverter

From research and development, production to complete machine testing, LPMV series inverters put reliability in the first place in every link to ensure the safety and reliability of users.

- 1) Principle design: LPMV adopts advanced power unit series stacking (also known as power unit multiple structure) method, space vector control sine wave PWM modulation method, using mature low-voltage inverter technology and power device IGBT, from the principle This ensures the reliability of the system and greatly improves the input and output waveforms of the inverter. In the United States, this type of inverter is known as a perfect harmonic-free inverter. Optical fiber communication is used between the power unit and the control system to achieve complete electrical isolation between strong and weak currents and improve the anti-interference ability of the entire system. Two bypass operation modes: unit bypass and power frequency bypass. Even if the inverter fails, the motor can still be operated by corresponding means without affecting production.
- 2) Selection of components: In order to ensure the reliability and service life of the system, the main components are all products from well-known international manufacturers.
- 3) Complete quality assurance system: The company has formed a complete quality management system, which has passed ISO9001-2000 certification. The company strictly controls quality in supplier certification, component inspection, semi-finished products and complete machine tracking and inspection.



Other features and advantages to use Hitek Medium-Voltage inverter:

- 1) High reliability, mature technology, high reliability and high quality inverter.
- 2) The power unit has a modular structure, which can be interchanged and is easy to maintain.
- 3) The wide input voltage range is more suitable for domestic power grid conditions.
- 4) The optical fiber communication control of the power unit is completely electrically isolated.
- 5) Flexible and powerful communication function, isolated RS485 interface, using MODBUS RTU, PROFIBUS-DP industrial Ethernet communication protocol.
- 6) There are three control modes: local, remote and upper position.



Other features and advantages to use Hitek Medium-Voltage inverter:

- 7) Comprehensive fault monitoring circuit, timely fault alarm protection and accurate fault record preservation.
- 8) Special designs can be made according to user requirements.
- 9) Modular design, compact structure, convenient maintenance, and enhanced product interchangeability.
- 10) Direct high voltage output without output transformer.
- 11) Very low dv/dt output, without any form of filter.
- 12) The use of optical fiber communication technology improves the anti-interference ability and reliability of the product.



Medium-Voltage inverter application



POWER



- ✓ Supply water pump
- ✓ Fans
- ✓ Condensate pump
- Circulating pump

Metallurgical industry



- ✓ Fans
- ✓ Ash pump
- ✓ Phosphorus removal pump

Coal industry



- ✓ Hoist
- ✓ Belt conveyor
- ✓ Fans
- ✓ pump

Medium-Voltage inverter application



Petrochemical industry



- ✓ Fans
- ✓ Extruder
- **✓** pump
- ✓ Main pipeline pump

Cement industry



- ✓ High temperature fan
- ✓ Fans
- Circulating fan for raw mill



Application of High-Voltage Frequency Converter in Power Industry











Sintering Machine



Belt-type sintering machine The usual specification is 18-360m² (effective area for sintering)





Steel production process --- pellets

The pellet production process is a production process for refining pellets. Pellets are finely ground iron ore concentrates or other iron-containing powders, mixed with a small amount of additives, then rolled into balls by a pelletizer under the condition of adding water and moistened, and then dried and roasted to consolidate to a certain strength And metallurgical properties of spherical iron-containing raw materials.







Fans that are the main focus of coking


Coke oven blower, coal loading dust removal fan, coke discharge dust removal fan, etc.







Ironmaking blast furnace





Steel production process---steel rolling

Dust removal fan, blower, ring turbidity pump system (including descaling pump), etc.











Application of high voltage frequency converter on hoist

High voltage frequency conversion transformation effect:

- ① Short-circuit the motor rotor winding inside the motor to completely solve the fault point caused by the carbon brush.
- ②The energy feedback braking method is adopted when decelerating, and it is not necessary to decelerate by applying brakes.
- ③The hoist runs automatically according to the set speed chart during the hoisting time period, and the hoisting time is shortened from 170s to 110s, which improves the efficiency of the hoist.
- 4 Energy saving
- When the hoisting winch is hoisting upwards, the motor is in an electric state. Since the hoist is a constant torque load, the ratio of the speed of the hoist is reduced and the ratio of energy saving in place
- When the hoisting winch is in the lowering state, the electric motor is in the state of generating electricity, and the potential energy is converted into electric energy, and the frequency converter can adopt energy consumption braking or energy feedback. With energy feedback, electrical energy can be fed back to the grid, and the energy-saving effect is more obvious.




Application of High Voltage Frequency Converter in Mine Ventilator

The main fan of the coal mine is one of the four main equipment of the coal mine. The main fan plays an important role in the production of the coal mine. As the main ventilation of the mine, it runs 24 hours a day and is the "breathing" system of the entire mine.

The main fan adopts direct start, the starting current is large, the insulation of the motor has a greater threat, and the motor may even be burned in severe cases.

The degree of automation is low. The main fan fan relies on manual adjustment of the baffle, and does not have the automatic real-time adjustment function of the air volume, and the degree of automation is low.







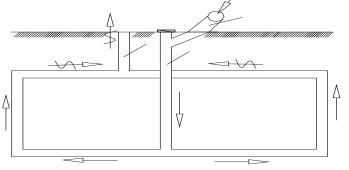
Application of High Voltage Frequency Converter in Mine Ventilator



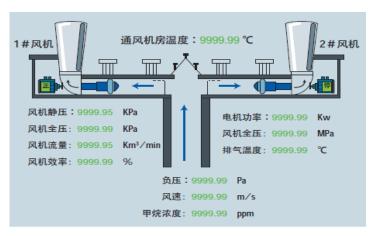
Centrifugal fan



Axial fan



Press-in



Withdrawable







Application of High Voltage Frequency Converter in Mine Ventilator

After the inverter is reformed, the fan can realize the frequency conversion soft start, avoiding the impact of the starting current, not only has no impact on the power grid, but also can be started or stopped at any time.

After the frequency conversion transformation, most of the working time of the fan runs at a lower speed, thus greatly reducing the mechanical strength and electrical shock of the fan work, which will greatly extend the service life of the fan and reduce the maintenance intensity.

During the operation of the inverter, the one-key anti-wind function can be realized without the operation of the reversing cabinet, which shortens the working time and improves the working efficiency.

It should be noted that after the frequency conversion speed regulation of the counter-rotating fan in the coal mine, the operating frequencies of the two motors are generally required to be as consistent as possible, so as to ensure the same speed of the motors. Avoid a high speed and a low speed, which will cause wind resistance and affect the normal operation of the fan.



Application of Hitek High-Voltage Frequency inverter in Thermal Power Blower of Power Investment Corporation







Application of High-Voltage Frequency Converter in Thermal Power Blower of Power Investment Corporation





Motor						
Model	YKK5603-6	Speed	1500r/min			
Voltage	6kV					
Hz	50Hz	Power	1000kW			
Insulation class	F	Fan pressure	6000Pa			



Application of High-Voltage Frequency Converter in Drain Pump

Most of the drainage pumps used in coal mines use valves to change the resistance of the water supply pipeline to adjust the flow.

High-voltage frequency conversion technology is used to adjust the speed of the water pump to adjust the flow rate.

For pump sets with parallel drainage, one high-voltage inverter can be used to control two or three constant pressure variable drainage systems.

Using frequency conversion speed regulation, the maintenance of the entire drainage system is reduced, and the degree of automation is increased, the power saving effect is obvious, and the drainage effect is good.



Application of High-Voltage Frequency Converter in Circulating Water Pump of Iron and Steel.

2. Circulating water pump parameters

The relevant parameters of the circulating water pump are as follows:

Motor model: Y4503-2 rated voltage; 10 KV

Pump flow: Q=440 (m3/h) rated power; 450 kW

Head: H=603m Rated current: 31.7A

Rated speed: 2950r/min








16000KVA/6KV High-Voltage frequency.







16000KVA/6KV high voltage frequency converter.







16000KVA/6KV high voltage frequency converter

Internal diagram of power unit system diagram



Water cooling





On-site application Hitek High-Voltage inverter list

Customer	Field	Voltage	Load power	Quntity	Load Type
Anhui Tenglong Metallurgy	Metallurgical industry	10Kv	560Kw	2	Dust removal fan
Hebei Xingang Steel	Metallurgical industry	10Kv	630Kw	4	Dust removal fan, mixer
Laiwu Iron and Steel Group	Metallurgical industry	10Kv	8700Kw	1	Sintering fan
Inner Mongolia Kangxin Metal	Metallurgical industry	10Kv	3200Kw	1	Sintering fan
Wuhai Shunda Metallurgy	Metallurgical industry	10Kv	1800Kw	5	Blast furnace blower, sintering fan
Tianjin Rongcheng Steel	Metallurgical industry	6KV, 10Kv	250Kw, 710Kw	13	Dust removal fan, blower, exhaust fan
Fushun Aluminum	Metallurgical industry	10Kv	1000Kw	2	Purification fan
Ningxia Jiyuan Metallurgy	Metallurgical industry	10Kv	1600Kw	3	Sintering fan
Jieyang Taidu Steel	Metallurgical industry	10Kv	630Kw	1	Circulating pump
Jiangsu Shagang Group	Metallurgical industry	10Kv	1000Kw	1	Gas blower
Lianfeng Steel	Metallurgical industry	10Kv	1400Kw	3	Secondary fan and water pump
Zhangjiagang Shagang Group	Metallurgical industry	10Kv	2500Kw	1	Fan
Hebei Wenfeng Steel	Metallurgical industry	10Kv	710Kw	2	No. 1 iron factory fan
Shijiazhuang Tianli Metal	Metallurgical industry	10Kv	8500Kw	1	Blast furnace blower
Chongqing Wanzhou Power Plant	Power Industry	10Kv	2400Kw	8	Condensate pump, fan
Ningdian Tou Xixia Thermal Power	Power Industry	6Kv	1400Kw	10	Sintering induced draft fan, condensate pump, blower
Hangzhou South World Super League	Power Industry	6Kv	560Kw	1	Desulfurization booster fan
Wuxi Longjun Electric Power	Power Industry	6Kv	700Kw	2	Primary Fan
Datang Second Power Plant	Power Industry	10Kv	1000Kw	1	Condensation fan
Suzhou Soochow Thermal Power	Power Industry	10Kv	1000Kw	2	Boiler induced draft fan
Datang Weihe Power Generation	Power Industry	6Kv	1400Kw	2	300MW primary wind turbine
Baihe Electric Power Co., Ltd.	Power Industry	6Kv	280Kw	2	25MW blower
Yuanmou Earth Forest Construction	Building Materials Industry	10KV	1000KW	1	Fan
Sichuan New Machinery Foundry	Building Materials Industry	6KV, 10KV	450KW, 1250KW	3	Fan
Liaoning Chaoyang Dongxin Cement	Building Materials Industry	6KV	280KW	6	Exhaust fan, high temperature fan
Asia-Pacific Harbin Cement	Building Materials Industry	10KV	900KW	1	High temperature blower
Guangdong Southern Cement	Building Materials Industry	6KV	450KW	1	ventilator
Tieling Tiexin Cement	Building Materials Industry	10KV	1250KW	1	Fan
Xinjiang Baoming Mining	Mining industry	10KV	250KW	8	Fan
Jieyang City Water Supply Plant	Municipal industry	10KV	630KW	1	Water pump
Wuxi Water Supply Corporation	Municipal industry	10KV	1250KW	1	Water pump
Weinan Sewage Treatment Plant	Municipal industry	10KV	280KW	1	Water pump





Full service for you

- -Made solutions for your system
- -Installation and technical support
- -Training
- -Preventive maintenance agreement
- -Professional and fast after-sales service







Full service for you

Hitek also offers training services to build knowledge, skills, and competencies to help you maximize the return on your investment.

Options include classroom training in our training facility located at our corporate office, customizable on-site training at your facility, and web-based training.

And last but certainly not least, Professional Service Agreements ensure continued, long-term performance of your watering system and provide you peace of mind that your system will perform as intended. Our technicians understand animal facility operations and work to minimize interruptions in your normal daily procedures.



